


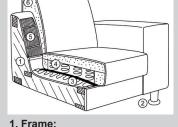
Additional information: Contrast stitching available. Please refer to samples. Two-tone combinations not available.

W.SCHILLIG

All measurements are approximate: width/depth/height/seat height. Seat depth 26", arm height 25", arm width 10". Line drawings are in 1/4" scale.

See next page.





Consists of hardwood and topgrade 3/4" plywood 2. Legs: Standard leg - plastic glider 3. Lower suspension: No-sag springs 4. Seat: Coil springs encased in high density polyurethane foam Seat cushion: mixture of shredded foam with dacron with a foam core 5. Back suspension: Elastic webbing 6. Back: Mixture of shredded foam with dacron

Sectional pieces produced standard with unfinished sides.

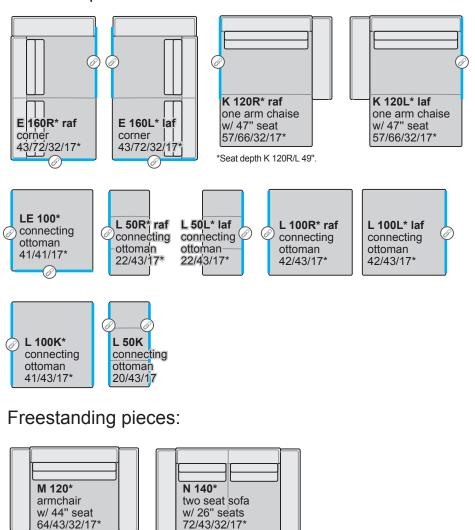
## 10" Armpart

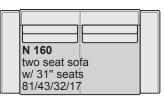


Additional information: Contrast stitching available. Please refer to samples. Two-tone combinations not available.



## Sectional pieces:





64/43/32/17\*



All measurements are approximate: width/depth/height/seat height. Seat depth 26", arm height 25", arm width 10". Line drawings are in 1/4" scale.