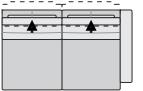




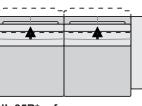
1. Frame: Consists of hardwood an topgrade 3/4" plywood, metal frame back 2. Legs: Standard metal leg - F129 3. Lower suspension: No-sag springs 4. Seat: High density polyurethane foam 5. Back suspension: Elastic webbing 6. Back: Mixture of shredded foam and dacron



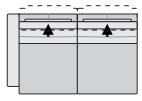
## Sectional pieces with seat depth adjustment:



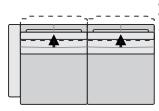
NL 75R raf one arm loveseat w/ 30" seats 65/40/33/17

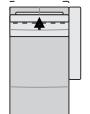


NL 85R\* raf one arm two seat sofa w/ 33" seats 73/40/33/17\*



NL 75L laf one arm loveseat w/ 30" seats 65/40/33/17





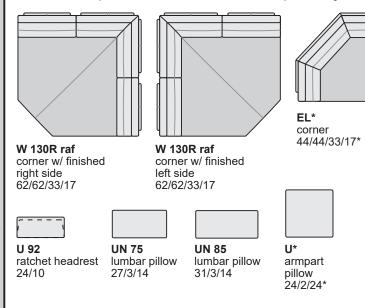
Effective: 03/22/2021

KL 75R\* raf one arm chaise w/ 30" seat 35/63/33/17\*

KL 75L\* laf one arm chaise w/ 30" seat 35/63/33/17\*

NL 85L\* laf one arm two seat sofa w/ 33" seats 73/40/33/17\*

## Sectional pieces without seat depth adjustment:



Additional information: Contrast stitching available. Please refer to samples. Two-tone combinations not available.



Larger seat depth with seat depth adjustment: 32". Total depth with seat depth adjustment: 44".

All measurements are approximate: width/depth/height/seat height. Seat depth 25", arm height 23", arm width 6". Line drawings are in 1/4" scale.

See next page.



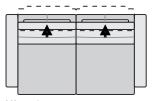


 Frame: Consists of hardwood an topgrade 3/4" plywood, metal frame back
Legs: Standard metal leg - F129
Lower suspension: No-sag springs
Seat: High density polyurethane foam
Back suspension: Elastic webbing
Back: Mixture of shredded foam and dacron





Freestanding pieces with seat depth adjustment:



NL 75\* loveseat w/ 30" seats 70/40/33/17\*



NL 85\* two seat sofa w/ 33" seats 79/40/33/17

## Freestanding pieces without seat depth adjustment:



**G 110\*** ottoman 43/24/17\*

**G 150** ottoman 59/24/17

Additional information:

Contrast stitching available. Please refer to samples. Two-tone combinations not available.



Larger seat depth with seat depth adjustment: 32". Total depth with seat depth adjustment: 44".

